PS R2 Series Systems



www.nexo.fr





First we set the standard. Now we're raising the bar.

For more than 15 years, the NEXO PS Series has set the standard for compact, high-output loudspeakers. Now NEXO is raising the bar. The new PS R2 Series builds upon the groundbreaking performance of its predecessor with even more power and bandwidth, greater versatility and better value in both installed sound and touring applications.





Power and bandwidth

More than 200,000 NEXO PS Series speakers are already hard at work around the world in applications where compact, high-output, linear response loudspeakers are required. Now the new PS R2 Series delivers as much as a 5dB higher sound pressure levels from a range comprising three scalable systems, all of which can be quickly and easily configured for main PA use, for use as floor monitors, or flown vertically or horizontally in installations or for use as side/rear fills.

The PS R2 Series offers the user a totally integrated loudspeaker solution, in which innovative transducer, waveguide and enclosure designs come together under the control of strategic equalisation from new, dedicated TD Controllers to ensure extended bandwidth and sound pressure levels, along with a high degree of speaker protection.

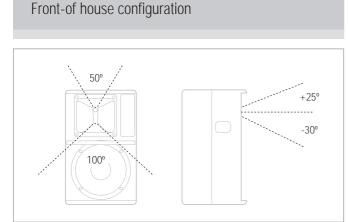
Greater Versatility


Central to the advanced performance of the PS R2 Series is NEXO's Asymmetrical Dispersion Constant Directivity horn design. Quick and easy for the user to rotate, it focusses more of the output of the loudspeaker on the audience (or performer when used as a monitor), greatly increasing the versatility of the system without compromising its performance in any given application.

60

The Asymmetrical Advantage

A satisfactory audience experience often necessitates a compromise between the wide, short throw coverage required by listeners closest to the stage, and the narrow, long throw coverage required by those at the back of the venue. Similarly, coverage from monitors must be wider when the performer is closer to the speaker, and narrower when further away. The asymmetrical horns used in all PS R2 Series speakers are engineered such that the vertical coverage is narrower above horn axis than below. A few minutes is all it takes to remove the grille, unscrew the horn and rotate it to ensure optimum directivity in every application. When used as the main PA, PS R2 systems significantly reduce the amount of ambient, reverberant energy caused when loudspeakers misdirect their output towards walls and ceilings. And in monitor mode, more of the output can be focussed on the performer.






In conventional Front Of House configuration, a PS R2 Series loudspeaker yields 50° horizontal coverage at 25° above the centre line. Rotating the horn expands this to 100° at 50° below the centre line, such that coverage narrows.

100° -25° -25° 50°

Stage monitor configuration



In stage monitor mode, a PS R2 Series loudspeaker yields 100° horizontal coverage at 30° above the centre line, narrowing to 50° horizontal coverage at 25° below the centre line for use when the performers are further away.

A sticker on the wide dispersion side of the horn indicates the correct orientation for FOH and wedge monitoring applications. The arrow on the sticker indicates the 'wide side' of PS horn dispersion. Users simply need to position the arrow such that it points in the direction requiring widest coverage, and away from the direction requiring narrowest coverage.

NEXO PS R2 Series Systems

Faster Set up

The versatility of PS R2 Series loudspeakers is enhanced yet further by a full range of rigging and flying hardware (see pages 20/21) – the development of which benefits from NEXO's 30 years of experience in touring sound systems. And system installers will discover a similarly comprehensive range of mountings for permanent installation.

In fixed installations, analogue controllers ensure accurate reproduction at high output levels, while mobile sound operators may choose to use NEXO powered TDControllers (see page 22), with their enlarged library of presets for instant access to popular configurations.




NXAMP 4x4 Powered TDController



A better Investment

PS Series loudspeakers have a hard-earned reputation for performance and reliability, with countless examples performing night-in, night-out, for more than a decade, without a single problem. Built in NEXO's new, state-of-the-art production facility in France and engineered from the outset for a long, trouble-free life, the new PS R2 Series is set to enhance this reputation yet further through a combination of even more exacting manufacturing standards and advanced driver protection technology.



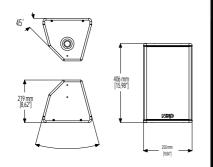


- High-power system (125dB Peak SPL @ 1m) emission Neodymium drivers for light weight
- (7.5kg, 16.5bs) and negligible magnetic leakage. Rotatable, asymmetrical horn and unique cabinet architecture ensure versatility; user-adaptable for both PA and stage monitoring applications. Two-way passive 8Ω design uses a single amplifier channel for simpler installation and brows and
- mounting and flying accessories

Architectural and Engineering Specifications

The 2-way full range loudspeaker system shall have one 8in shielded neodymium cone transducer and a 1in shielded neodymium compression driver on a low distortion constant directivity asymmetrical dispersion horn. The system's horizontal coverage shall range from 50° to 100°, with vertical coverage of $+25^{\circ}$ and -30° . The user shall be able to rotate the horn in 4 directions as required by the application. The system shall have a Q of 10 and a Directivity Index that is 10 at frequencies above 1.8kHz. Nominal Sensitivity shall be 96dB (94dB wideband). When driven by a NEXO NXAMP 4x1, NXAMP 4x4 a PS8 TDController or by a NX242 properly connected to amplification capable of delivering 200 to 500 Watts into an 8Ω (nominal) load the system shall be capable of 122dB to 125dB peak SPL, with a frequency response of 69Hz to 19kHz ± 3dB (62Hz to 20Hz ±6dB). The system shall include an internal passive crossover Electrical connections shall be made via two 4-pole NL4MP SPEAKON connectors.

The system shall have a tuned ported multi-angle enclosure constructed of 18ply Baltic birch, finished in structured black coating and having exterior dimensions no greater than 406mm H x 250mm W x 219mm D (16.0in H x 9.8in W x 8.6in D): the system shall weigh 7.5kg (16.8lbs). Exterior hardware shall include 3 mounting points (2 on the top, 1 on the bottom), 6 mounting points on the sides and 1-pole socket. Interior components shall be protected by a powder coated perforated steel grille. The system shall be the PS8 with either the PS8 TDController, NXAMP 4x1, NXAMP 4x4 or NX242






The PS8 features advanced NEXO designed low magnetic emission Neodymium drivers, making the PS8 extremely light and compact while usable next to magnetically-sensitive professional video or computer equipment. The dispersion, architecture and weight balance are designed to provide uncompromised PA and stage monitor performance from a single speaker, and background and foreground music playback applications are equally well-served.


Like the new PS10-R2 and PS15-R2, this flexibility is realized by a proprietary constant directivity asymmetrical dispersion horn, easily configurable (by users) in four positions by 90° rotations. Coupled with the horn's unique progressive horizontal (50° to 100°) and vertical (55°) dispersion, the most suitable pattern can be selected for vertical or horizontal PA usage or wedge monitoring. The PS8's 2-way passive 8Ω design employs a single amplifier channel to deliver bi-amped performance, reducing system cost, size and complexity, and a new grille design increases durability while fully accommodating use as a wedge.

System Applications


- Installed PA for clubs, A/V, theatre, broadcast, Houses of Worship, theme parks, etc.
- High-quality, low-profile stage monitoring for clubs, A/V, theatre, broadcast, etc.
- · Near-field, down-fill and under-balcony systems in support of larger systems.
- Foreground and background music source for retail establishments seeking audio with impact.
- Anywhere powerful, high-quality performance is required near to magnetically-sensitive equipment.



PS8 horizontal coverage, +25°



PS8 horizontal coverage, 0°



PS8 horizontal coverage, -25°

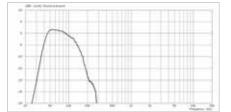





LS400-SUB Sub-Bass

The LS400 Sub-Bass extends the usable range of the PS8 Loudspeaker to 40Hz, providing high performance and high power output (131dB Peak) in an extremely compact, light weight package. The NEXO-designed shielded 12in Neodymium driver allows the LS400 to be used in close proximity to magnetically sensitive video equipment.

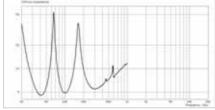
One LS400 is typically used with two PS8 loudspeakers, additional units may be used for an enhanced LF impact. The PS8 TDController's integral sub section and combined signal (PS8 and LS400) Speakon wiring ensure cost-effective and simple system implementation.



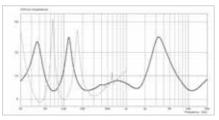
LS400 response



PS8 + LS400 response



LS400 impedance



PS8 + LS400 impedance



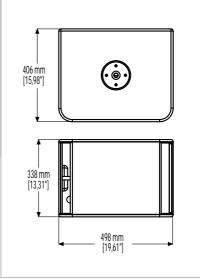
LS400-SUB Sub-Bass Key Features

- High-power system (131dB Peak SPL @ 1m) with 12in VLF low magnetic emission Neodymium driver for light weight (14.6kg, 32lbs) and negligible magnetic leakage.
- VLF extension (to 40Hz) of PS8 Loudspeakers. Sophisticated control electronics ensure reliable, linear operation.
- Integral pole mount that supports one or two PS8 Loudspeakers.

Architectural and Engineering Specifications

The sub-bass loudspeaker system shall have one 12in VLF shielded long excursion neodymium cone transducer. Nominal Sensitivity shall be 99dB. When driven by a NXAMP 4x1, NXAMP 4x4 a PS8 TDcontroller or by a NX242 properly-connected to amplification capable of delivering 300 to 700 Watts into a 6 Ω (nominal) load the system shall be capable of 128dB to 131dB peak SPL, with a frequency response of 43Hz to 120Hz ± 3dB (40Hz to 140Hz ± 4dB). The system shall be made via two 4-pole NL4MP SPEAKON connectors.

The system shall have a tuned ported rectangular enclosure constructed of 18ply Baltic birch, finished in structured black coating and having exterior dimensions no greater than 338mm H x 500mm W x 406mm D (13.3in H x 19.7in W x 16.0in D): the system shall weigh 14.6kg (32.7lbs). Exterior hardware shall include 1-pole socket. The system shall be the NEXO LS400 with either the PS8 TDController, NXAMP 4x1, NXAMP 4x4 or NX242.







- Precision circuits specifically engineered for the PS8/LS400 systems permit increased SPL and operational reliability.
- operational reliability. • Servo-controlled VCEOs provide precise dynamic control without spectral imbalance.
- Two inputs and three outputs enable a single PS8 TD to manage multiple PS8 and LS400 products.
- Comprehensive status indicators and controls.

PS8 TDController

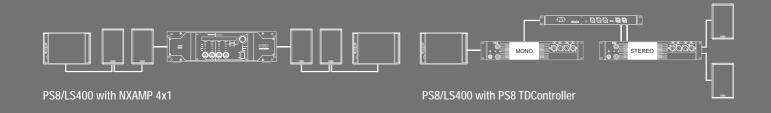
The PS8 TDController is an advanced analogue processor that allows the PS8 Loudspeaker and optional LS400 Subwoofer to achieve superior performance from an exceptionally small format. The PS8 TD provides crossover, sensed amplifier control and system equalization, optimised for the PS8 and LS400. Each PS8 TD has two inputs and three outputs, L, R and summed sub out, minimising installation cost and complexity.

Like all NEXO processors, the PS8 TD provides precision dynamic, voice coil temperature and diaphragm displacement protection through the use of selective Voltage Controlled Equalisers (VCEQs), strategically reducing levels only at frequencies when and where necessary.

Architectural and Engineering Specifications

The 1RU PS8 TDController shall configure from a combination of two inputs and three outputs with each output providing crossover, parametric EQ, mid-filter limiters, and delay functions for NEXO PS8 products. The device shall have electronically balanced analogue inputs and outputs. All crossover, protection parameters, and EQ are factory optimized and not user-accessible. The controller must model loudspeaker temperature and displacement in real time. Protection shall be frequency selective and not allow PS8 loudspeakers to exceed speaker-dependent thresholds. The controller shall have three inputs providing feedback from amplifier output to allow real-time, real voltage protection. Maximum input shall be 22dBu with CMRR 70dB@1kHz and THD+N of 0.05% (max) at+18dBm Output. A 3-position, rear panel gain control shall switch between 38/32/26dB amplificatory gain, and the Output Section shall respectively display +22/+16/+10dBm into a 600W load. LEDs shall indicate status for; Power ON (green). Amp Sense & Peak (green/Red), Temperature & Displacement (yellow) and LS400 (VLF) displacement protection (also yellow). The chassis shall be constructed of steel with a black paint finish. Input power shall be 110-220VAC, 50-60Hz with a rear panel earth-lift. The 1RU device shall weigh 2.9kg (6.6bs), with exterior dimensions of 483mm (19in) W, 44mm (1.75in) H and 190mm (7.5in) D. The controller shall be the NEXO PS8 TDController.

System configurations





| PS8 Loudspeaker Specifications Product Features | | LS400-SUB Sub-Bass Specifications | | PS8 TDController Specifications | |
|--|--|---|--|---------------------------------|--|
| | | Product Features | | Product Features | |
| Components | LF 1 x 8" (20 cm) Shielded Neodymium 8Ω driver HF 1 x 1" Shielded Neodymium throat | Components Height x Width x Depth | LF 1 x 12" (30cm) long excursion 6Ω driver 338mm x 500mm x 406mm | Audio Inputs | Two differential non floating L&R Audio inputs, 50 kOhm. Two XLR-3F connectors. |
| Height x Width x Depth | driver + Low Distortion, Constant Directivity Asymmetrical Dispersion Horn. 406mm x 250mm x 219 mm | Weight Connectors | (13 1/4" x 19 5/8" x 16") 19.5 kg (43 lbs) 2 x NL4MP SPEAKON 4 pole | Sense Inputs | Three Amplifier Sense Inputs (PS8 L&R, LS400). 400 kOhm. 6 Pole Removable Strip Terminal. |
| Weight | (16" x 9 7/8" x 5 5/8") 7.5 kg (16.5 lbs) | Construction | Baltic Birch Ply & structured black coating | Audio Outputs | Two L&R PS8 Audio outputs. Balanced, non floating, 51 Ohm. Two XLR-3M. |
| Connectors Construction | 2 x NL4MP SPEAKON 4 pole Baltic Birch Ply finished with structured black coating | Fittings Stand fittings | 2 Metal Handles Internal Stand Fitting on Top (35mm / 1 3/8") allows pole mounting of 1 PS8. | | One Mono (L+R) LS400 Audio output. Balanced, non floating, 51 Ohm. One XLR-3M. |
| Fittings | Handles - Front finish: Moulded Dark | System Specifications LS400 with PS8 TDController | | Controls | Gain switch (back panel), 3 positions : - |
| | Grey Metal Grill Flying Points & Fixed Installation Threaded inserts are fitted as standard to all cabinet surfaces for connection of | Frequency Response [a] Usable Range @-6dB [a] Sensitivity 1W @ 1m [b] | 43 Hz - 120 Hz ±3dB 40 Hz - 140 Hz 99 dB SPL Nominal | | / 0 /+6dB. Peak Limiter trimmer (600W 200W/8 Ohms) Sub Overlap / Crossover switch & Sub Gain Control (-/+ 6dB). |
| Stand fittings | mounting accessories Built-in Stand Fitting, (35mm / 1 3/8") | Nominal Peak SPL @ 1m [b] Crossover Frequencies Nominal Impedance | 128 to 131 db Peak 120 Hz Active through PS8TDController 6Ω | Indicators | LF speakers Protect Yellow LED's (Temp & Disp), Power ON (green), Amp Sense & Peak LED's (green/Red) |
| System Specifications PS8 Frequency Response [a] | 69 Hz - 19 kHz ±3dB | Recommended Amplifiers | 300 to 700 Watts / 4Ω | Dimensions Weight | 1U 19" Rack. 165mm (6.5") Depth 2.9 kg (6.6 lbs) net |
| Usable Range @-6dB [a] Sensitivity 1W @ 1m [b] | 62 Hz – 20 kHz 96 dB SPL Nominal - 94 dB SPL | | | Specifications | |
| Nominal Peak SPL@1m [b] HF Dispersion [c] | Wideband | | | Output Level | +22 /+16/+10 dBm typ. into 600 Ohm load. Back Panel switch on +6/0/-6dB respectively. |
| Directivity | Rotatable Horn, 4 positions Q : 10 Nominal DI : 10 dB Nominal | | | Input Section | Maximum input Level : 22dBu. CMRR 90dB @ 1kHz typ. |
| Crossover Frequencies Nominal Impedance Recommended Amplifiers | (f > 1.8 kHz) 2.5 kHz Passive 8Ω 200 to 500 W / 8Ω | | | THD+N Noisefloor | 0.05% @ 1kHz Typ. for +10dBm Outpu -90 /-96 /-100 dBV for +6 /0 /-6dB switch position (22 Hz - 22 kHz, UnWeighted) |
| | | | | Dynamic Range | 111 dB UnWeighted (THD+N at-60dBr sine wave @1kHz rel.max. output) |
| | | | | Crosstalk Filtering & EQ. | 104dB L&R: 12dB/oct Low Pass, 12dB/oct Higt pass (crossover or overlap), 4 Parameter EOs. All factory tuned |
| | | | | Protections | VCA temp. (SUB,LF & LF), VCEQ disp. (SUB & LF), Peak Limiter (all chanels), Power compression regulation |
| | | | | Power Supply | 100-250 Volts (continuous operation), 50-60Hz. Power 9W. Peak Inrush currer 0.5A. Earth-Lift. |
| | | | | Conformity | Comply with safety objective of 73/23/EEC & 89/336/EEC directives. (EN60065-1998, EN55103-1996) CB scheme, cULus certifications in progress |

| System Operation | |
|--------------------------|--|
| Electronic Controller | The PS8 TDController is precisely matched to the PS8 & LS400 cabinets and includes sophisticated protection systems. Using PS8 & LS400 without a properly connected PS8TD will result in poor sound quality and can damage the components. PS8 & LS400 can also be used with NXAMP4x1 and NXAMP4x4 Powered TDControllers. |
| Dispersion configuration | After dismounting the front grille from its fixings, the HF Horn can be rotated in 4 positions for dispersion configuration. |
| Sub-bass | The PS8 can be used without optional LS400 Sub-bass. Active two-way operation with the LS400 is included in the PS8TD. One LS400 matches 2 x PS8, additional LS400 may be used for enhanced LF capability. |
| Speaker Cables | PS8 are wired 2- & 2+ on Speakon connectors, LS400 on 1- & 1+. Loop through Speakons are present on both. Single identical cables can thus be used to loop through combinations of up to 2 x PS8 & 1 x LS400 in no particular order. |

As part of a policy of continual improvement, NEXO reserves the right to change specifications without notice. [a] Response curves & data : Anechoic Far Field for the PS8 + PS8TD. Half-Space Anechoic radiation for the LS400 + PS8TD. [b] Sensitivity & Peak SPL data : these will depend on spectral distribution and crest factor of program material. Measured with band limited Pink Noise. Nominal refers to Voice Decade (300 Hz - 3 kHz), Wideband to the specified ±3dB range. Data are for speaker + processor + recommended amplifier combinations. Peak SPL is at clipping of recommended amplifier. [c] Directivity curves & data : obtained by computer treatment on off axis response curves. E&OE September 2009.

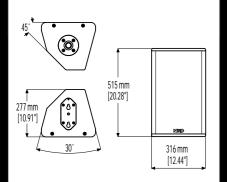


- High-power system (132dB Peak SPL@1m) with 10in LF and 1in HF drivers.
 Rotatable asymmetrical horn and unique cabinet architecture ensure versatility.
- User-adaptable for both PA and stage
- lower cost. Sophisticated control electronics ensure reliable, linear operation. Supported with a full range of mounting and

Architectural and Engineering Specifications

The 2-way loudspeaker system shall have one 10in 8Ω cone constant directivity asymmetrical dispersion horn. The system's horizontal coverage shall range from 50° to 100°, with vertical coverage of +25° and -30°. The user shall be able to rotate the horn in 4 directions as required by the application. The system shall have a Q of 16 and a Directivity Index that is 12 at frequencies above 3kHz. Nominal Sensitivity shall be 99dB (97dB wideband). When driven by a NXAMP 4x1, NXAMP 4x4 a PS10 TDController-R2 or by a NX242 properly-connected to amplification capable of delivering 500 to 1250 Watts into an 8Ω (nominal) load the system shall be capable of 129dB to 132dB peak SPL, with a frequency response of 65Hz to 20kHz ±3dB (58Hz to 21Hz \pm 6dB). The system shall include an internal passive crossover. Electrical connections shall be made via two 4-pole NL4MP SPEAKON connectors.

The system shall have a tuned ported multi-angle enclosure constructed of 18ply Baltic birch, finished in structured black coating and having exterior dimensions no greater than 515mm system shall weigh 15.0kg (33.6lbs). Exterior hardware shall include 1 metal plate, 2 attachment points and 1-pole socket Interior components shall be protected by a powder coated perforated steel grille. The system shall be the PS10-R2 with either the PS10 TDController-R2, NXAMP 4x1, NXAMP 4x4 or






A high power system capable of producing 132 dB Peak SPL, the new PS10-R2 Loudspeaker can be safely driven with up to 1250 Watts of amplifier power. Controlled by the new, dedicated PS10 TDController-R2, or the NXAMP Powered Controller, the PS10-R2 achieves high SPLs and wide bandwidth performance, despite being only half the weight and volume of common trapezoidal loudspeaker systems.


Along with the flexible coverage patterns enabled by NEXO's proprietary constant directivity asymmetrical dispersion horn, the architecture and weight balance of the PS10-R2 are designed to provide both uncompromised PA and stage monitor performance from a single speaker. Left and Right versions of the PS10-R2 have been developed to provide a true stereo image - particularly important for wedge applications. The 2-way passive 8Ω design uses a single amplifier channel to deliver bi-amped performance, reducing system cost, size and complexity, while the new cabinet design incorporates a pole mount and a new hardware adapter compatible with a vast array of touring and fixed installation accessories.

System Applications

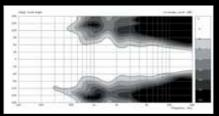
- Touring, installed PA for clubs, A/V, theatre, broadcast, Houses of Worship, etc. High-quality stage monitoring for cabarets A/V, theatre, broadcast, etc.
- Fill-in system for use with larger NEXO PS/Alpha systems, or any application needing exceptional side, down and near-field augmentation



PS10-R2 horizontal coverage, +25°



PS10-R2 horizontal coverage, 0°



PS10-R2 horizontal coverage, -25°

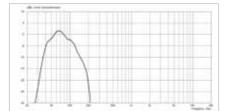




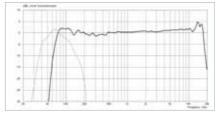
LS600-SUB Sub-Bass

A high power system capable of producing 138 dB Peak SPL, the new LS600 Sub-Bass extends the usable range of the PS10-R2 Loudspeaker to 38Hz, providing exceptional performance and high power output in an extremely compact, light weight package.

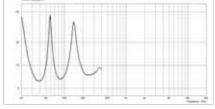
The PS10 TDController-R2's integral sub section and combined signal (PS10-R2 and LS600) Speakon wiring ensure cost effective and simple system implementation. One LS600 is typically used with two PS10-R2 loudspeakers, additional units may be used for an enhanced effect.



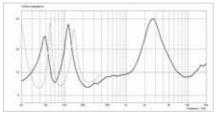
LS600 response



PS10-R2 + LS600 response



LS600 impedance



PS10-R2 + LS600 impedance



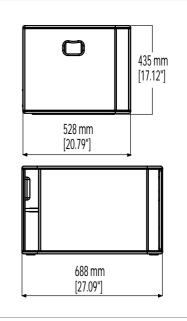
LS600-SUB SubBass Key Features

- High-power system (138dB Peak SPL @ 1m) with 15in VLF long excursion driver.
- VLF extension (to 38Hz) of PS10-R2 Loudspeakers.
- Sophisticated control electronics ensure reliable, linear operation.
- Integral pole mount that supports one or two PS10-R2 Loudspeakers.

Architectural and Engineering Specifications

The sub-bass loudspeaker system shall have one 15in VLF long excursion cone transducer. Nominal Sensitivity shall be 101dB. When driven by a NEXO NXAMP 4X1, NXAMP 4X4 a PS10 TDController-R2 or by a NX242 properly-connected to amplification capable of delivering 1000 to 2000 Watts into a 4 Ω (nominal) load the system shall be capable of 135dB to 138dB peak SPL, with a frequency response of 40Hz to 110Hz ±3dB (38Hz to 120KHz ±6dB). The system shall include an active crossover. Electrical connections shall be made via two 4-pole NL4MP SPEAKON connectors.

The system shall have a tuned ported rectangular enclosure constructed of 18ply Baltic birch, finished in structured black coating and having exterior dimensions no greater than 430mm H x 689mm W x 528mm D (16.9in H x 27.1in W x 20.8in D): the system shall weigh 33.0kg (73.9lbs). Exterior hardware shall include 1 metal plate, 2 attachment points and 1-pole socket. Interior components shall be protected by a powder coated perforated steel grille. The system shall be the NEXO LS 600 with either the PS10 TDController-R2, NXAMP 4x1, NXAMP 4x4 or NX242.







- Precision circuits engineered for the PS10-R2/LS600 systems permit increased sound pressure and operational reliability.
- Servo-controlled VCEQs provide precise dynamic control without spectral imbalance
- Two inputs and three outputs enable a single PS10 TDController-R2 to manage multiple PS10-R2 and LS600 products.
- Comprehensive indicators and controls.

PS10 TDController-R2

The PS10 TDController-R2 is an advanced analogue processor that allows the PS10-R2 Loudspeaker and optional LS600 Subwoofer to achieve exceptional performance from such compact packages. The PS10 TDController-R2 provides crossover, sensed amplifier control and system equalisation optimised for the PS10-R2 and LS600. One PS10 TDController-R2 has two inputs and three outputs, L, R and summed sub out, minimising installation cost and complexity.

Like all NEXO processors, the PS10 TDController-R2 provides precision dynamic, voice coil temperature and diaphragm displacement protection through the use of selective Voltage Controlled Equalisers (VCEQs), reducing levels only at frequencies when and where necessary.

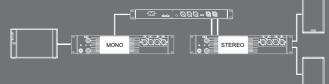
Architectural and Engineering Specifications

The 1RU PS10 TDController-R2 shall configure from a combination of two inputs and three outputs with each output providing crossover, parametric EQ, and mid-filter limiters for NEXO PS10 R2 products. The device shall have electronically balanced analogue inputs and outputs. All crossover, protection parameters, and EQ are factory optimized and not user-accessible. The controller must model loudspeaker temperature and displacement in real time. Protection shall be frequency selective and not allow PS10 R2 loudspeakers to exceed speaker-dependent thresholds. The controller shall have three inputs providing feedback from amplifier output to allow real-time, real voltage protection. Maximum input shall be 22dBu with CMRR 70dB@1kHz and THD+N of 0.05% (max) at+18dBm Output. A 3-position, rear panel gain control shall switch between 38/32/26dB amplificatory gain, and the Output Section shall respectively display +22/+16/+10dBm into a 600W load. LEDs shall indicate status for. Power ON (green), Amp Sense & Peak (green/Red), Temperature & Displacement (yellow) and LS600 (VLF) displacement protection (also yellow). The chassis shall be constructed of steel with a black paint finish. Input power shall be 110-220VAC, 50-60Hz with a rear panel earth-lift. The 1RU device shall weigh 2.9kg (6 /bis), with exterior dimensions of 483mm (19in) W, 44mm (1.75in) H and 190mm (7.5in) D. The controller shall be the NEXO PS10 TDController-R2 .

System configurations



PS10-R2/LS600 with NXAMP 4x1



PS10-R2/LS600 with PS10 TDController-R2



| Product Features | | Product Features | | Product Features | |
|--|---|---|--|---|---|
| Components | 1 x 10" (25cm) Shielded Neodymium 8Ω driver HF 1 x 1" throat driver + Low Distortion Constant Directivity Asymmetrical Dispersion Horn. | Components Height x Width x Depth Weight | LF 1 x 15" (38cm) long excursion Neodymium 8Ω driver 435mm x 688mm x 528 mm (17.12" x 27.09" x 20.79") 30 kg (66 Lbs) | Audio Inputs Sense Inputs | Two L&R Audio inputs. Electronically balanced, 36 KOhm. Two XLR-3F connectors. Three Amplifier Sense Inputs (PS10-R2 L&R, LS600). 150 KOhm. 6 Pole |
| Height x Width x Depth Neight Connectors Construction Baltic | 515mm x 316mm x 277 mm (20.28" x 12.44" x 10.91") 14 kg (31 lbs) 2 x NL4MP Speakon 4 pole Baltic Birch Ply finished with structured | Connectors Construction Fittings Flying Points | 2 x NL4MP Speakon 4 pole Baltic Birch Ply & structured black coating Handles 2 Metal recessed pockets One plate connecting with external | Audio Outputs | Removable Štrip Terminal. Two L&R PS10 Audio outputs. Electronically balanced, 50 Ohm. Two XLR-3M. One Mono (L+R) LS600 Audio output. |
| Fittings Front finish Flying Points | black coating 2 Metal recessed pockets Moulded Dark Grey Metal Grill One plate connecting with external accessories | Stand fittings | accessories Internal Steel Stand Fitting on Top (35mm, 1 3/8") allows pole mounting for 1 PS10-R2 | Controls | Electronically balanced, 50 Ohm. One XLR-3M. Std/Max Protection Trimmer. Gain switt (back panel), 3 positions for Amps with Gain : 26 / 3 |
| Stand fittings | Built in Steel Stand Fitting, (35mm 1 3/8") | Frequency Response [a] Usable Range @-6dB [a] | 00 with PS10 TDController-R2 40 Hz - 110 Hz ±3dB 38Hz - 120 Hz | Indicators | / 38 dB. Sub On switch & Sub Gain Control. Speaker Protect LEDs. Amp Sense & |
| System Specifications PS1 Frequency Response [a] Jsable Range @-6dB [a] Sensitivity 1W @ 1m [b] Nominal Peak SPL @ 1m [b] HF Dispersion [c] | 50° to 100° Hor. x 55° Vert. Rotatable | Sensitivity 1W @ 1 m [b] Nominal Peak SPL @ 1m [b] Crossover Frequencies Nominal Impedance Recommended Amplifiers | 101 dB SPL Nominal | Dimensions Weight Power Supply Dimensions & Weight | Peak LEDs. 1U 19" Rack. 190mm (7.5") Depth 2.9 kg (6.6 lbs) net 110/220 Volts (internal wiring), 50/60H Earth-Lift (back panel) 1U 19" Rack. 190mm (7.5") Depth. 2.9 kg (6.6 lbs) net |
| Directivity Q & DI [c] Crossover Frequencies | Horn, 4 positions Q : 16 Nominal DI : 12 dB Nominal (f > 3 kHz) 2 kHz Passive | | | Specifications Input Level Output Level | +28dBm max into 600ohm. +20 dBm Max. +19dBm Max on |
| Nominal Impedance Recommended Amplifiers | 2 KHZ Passive 8Ω 500 to 1250 W / 8 Ω | | | Noise THD+N | +20 dbm vida, + + 9 dbm vida, of 1kOhm -88 dBm (22 Hz - 22 kHz, UnWeighteo < 0.03% Typ. 0.05 Max for +18dBm Output |

| TDController-R2 will result in poor sound quality and can damage the components. | | |
|--|---|--|
| | | |
| Dispersion configuration After dismounting front grill from its fixings, the HF Horn can be rotated in 4 positions for dispersion configuration. | | |
| Sub-bass The PS10-R2 can be used without optional LS600 Sub-Bass. Active two-way operation with the LS600 is included in the PS10 TDController-R2. One LS60 | atches 2 x PS10-R2, additional LS600 | |
| may be used for enhanced LF capability. | | |
| Speaker Cables PS10-R2 are wired 2- & 2+ on Speakon connectors, LS600 on 1- & 1+. Loop through Speakons are present on both. Single identical cables can thus be | I to loop through combinations of up to 2 x | |
| PS10-R2 & 1 x LS600 in no particular order. | | |

As part of a policy of continual improvement, NEXO reserves the right to change specifications without notice. [a] Response curves & data : Anechoic Far Field for the PS10-R2 + PS10TDController-R2. Half-Space Anechoic radiation for the LS600 + PS10 TDController-R2. [b] Sensitivity & Peak SPL data : these will depend on spectral distribution and crest factor of program material. Measured with band limited Pink Noise. Nominal refers to Voice Decade (300 Hz - 3 kHz), Wideband to the specified ±3dB range. Data are for speaker + processor + recommended amplifier combinations. Peak SPL is at clipping of recommended amplifier. [c] Directivity curves & data : obtained by computer treatment on off axis response curves. E&OE September 2009.

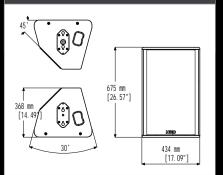


- with 15in LF and 2in HF drivers.
 Rotatable asymmetrical horn and unique cabinet architecture ensure versatility; user-adaptable for both PA and stage monitoring
- Two-way, switchable passive or active design
- reliable, linear operation. Supported with a full range of mounting and

Architectural and Engineering Specifications

The 2-way full range loudspeaker system shall have one 15in 6Ω cone transducer and a 2in compression driver on a low distortion constant directivity asymmetrical dispersion horn. The system's horizontal coverage shall range from 50° to 100°, with vertical coverage of +25° and -30°. The user shall be able to rotate the horn in 4 directions as required by the application. The system shall have a Q of 16 and a Directivity Index that is 12 at frequencies above 1.5kHz. Nominal Sensitivity shall be 102dB (99dB wideband). When driven by a NEXO NXAMP 4x1, NXAMP 4x4 a PS15 TDController- R2 or by a NX242 properly connected to amplification capable of delivering 1000 to 2000 Watts into an $8\Omega_{(nominal)}$ load the system shall be capable of 133dB to 136dB peak SPL, with a frequency response of 50Hz to 18kHz ±3dB (47Hz to 18Hz ±6dB). The system shall include an active or passive crossover with internal switching. Electrical connections shall be made via three 4-pole NL4MP SPEAKON connectors

The system shall have a tuned ported multi-angle enclosure constructed of 18ply Baltic birch, finished in structured black coating and having exterior dimensions no greater than 675mm H x 434mm W x 368mm D (26.6in H x 17.1in W x 14.5in D): the system shall weigh 29.0kg (65.0lbs). Exterior hardware shall include 1 metal plate, 2 attachment points and 1-pole socket Interior components shall be protected by a powder coated perforated steel grille. The system shall be the NEXO PS15 R2 with either the PS15 TDController-R2, NXAMP 4x1, NXAMP 4x4 or NX242






A high power system capable of producing 136dB Peak SPL, the new PS15-R2 Loudspeaker can be safely driven with up to 2000 Watts of amplifier power. Controlled by the new, dedicated PS 15 TDController-R2, or the NXAMP Powered Controller, the PS15-R2 achieves high SPLs and wide bandwidth performance, despite being only half the weight and volume of common trapezoidal loudspeaker systems.


Along with the flexible coverage patterns enabled by NEXO's proprietary constant directivity asymmetrical dispersion horn, the architecture and weight balance of the PS15-R2 are designed to provide both uncompromised PA and stage monitor performance from a single speaker. Left and Right versions of the PS15-R2 have been developed to provide a true stereo image particularly important for wedge applications. The 2-way passive 8Ω design uses a single amplifier channel to deliver bi-amped performance, reducing system cost, size and complexity, while the new cabinet design incorporates a pole mount and a new hardware adapter compatible with a vast array of touring and fixed installation accessories.

System Applications


- High-power mid-sized touring, installed PA for clubs, A/V, theater, Houses of Worship, broadcast, etc.
- High-guality, extremely powerful stage monitoring for A/V, theatre, cabarets, broadcast, etc.
- Fill-in system for any PA requiring side, down and near-field augmentation.



PS15-R2 horizontal coverage, +25°



PS15-R2 horizontal coverage, 0°



PS15-R2 horizontal coverage, -25°







RS15-SUB Sub-Bass

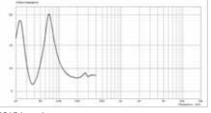
Extending the usable range of the PS15-R2 Loudspeaker to 35Hz, the RS15 is the first offering of NEXO's patent pending RAY SUB Technology. The RAY SUB Technology is based on optimizing positioning and phase relationships of radiating surfaces in vented enclosures, permitting acoustic distance from rear to front sections to always increase as frequency decreases; consequently rear and front sections sum up efficiently over the entire subwoofer bandwidth, allowing for an average of 5db gain from the rear section in the forward direction and cancelling in the rear direction.

Utilized in a stand alone format, RAY SUB Technology, allows the same cabinet to be configured for any polar pattern, omni-directional as a standard direct radiating subwoofer when speakers are facing the audience, or highly directional when a speaker cabinet is rotated sideways or upwards. With arrays, RAY SUB subwoofers can be set back to back, front to front, alternate, in vertical columns, and when column length is sufficient be beam-steered upwards or downwards. Comprised of a 15 inch transducer with a frequency response of 35Hz – 200Hz in omni or 35Hz- 150Hz in directional mode and a sensitivity of 105db SPL, the RS15 presents an unchallenged versatility for installations and touring requirements.

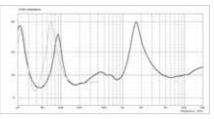




PS15-R2 + RS15 response



RS15 impedance



PS15-R2 + RS15 impedance



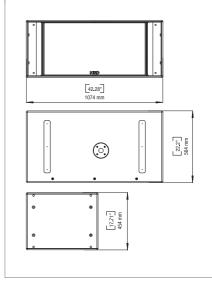
RS15-SUB Sub-bass Key Features

- Low profile, high output, modular scalable bass.
- Configurable directivity pattern.
- Cardioid pattern reduces rear levels by minimizing rear/side wall reflections.
- Aerodynamic profiled vents with 20db noise reduction and improved linearity at high SPL.
- Applies across entire NEXO product line.

Architectural and Engineering Specifications

The sub-bass loudspeaker system shall have two 15inch long excursion 8Ω cone transducers. Nominal Sensitivity shall be 105dB. When driven by a NXAMP 4x1, NXAMP 4x4 a PS15 TDController- R2 or by a NX242 properly-connected to amplification capable of delivering 2x700 to 2x1200 Watts into a 8Ω (nominal) load the system shall be capable of 136dB to 139dB peak SPL, with a frequency response of 35Hz to 100Hz ±3dB (35Hz to 250Hz ±6dB). The system shall include an active crossover. Electrical connections shall be made via two 4-pole NL4MP SPEAKON connectors.

The system shall have a tuned ported rectangular enclosure constructed of 18ply Baltic birch, finished in structured black coating and having exterior dimensions no greater than 454mm H x 564mm W x 1074mm D (17.9in H x 22.2in W x 42.3in D): the system shall weigh 52.0kg (116lbs). Exterior hardware shall include 1- pole socket. Interior components shall be protected by a powder coated perforated steel grille. The system shall be the RS15 with either the PS15 TDController-R2, NXAMP 4x1, NXAMP 4x4 or NX242.







- Precision circuits engineered for the PS15-R2/RS15 systems permit increased sound pressure and operational reliability
- Servo controlled VCEQs provide precise dynamic control without spectral imbalance.
- Two inputs and three outputs enable a single PS15 TDController-R2 to manage multiple PS15-R2 and RS15 products.
- User configurable for passive or active (bi-amp) operation of the PS15-R2 Loudspeaker.
- · Comprehensive indicators and controls.

PS15 TDController-R2

The PS15 TDController-R2is an advanced analogue processor that allows the PS15-R2 Loudspeaker and optional RS15 Subwoofer to achieve exceptional performance from such compact packages. The PS15 TDController-R2 provides crossover, sensed amplifier control and system equalisation optimised for the PS15-R2 and RS15.


The PS15 TDController-R2 also features user-selectable passive or active (bi-amp) operation of the PS15-R2 Loudspeaker. One PS15 TDController-R2 has two inputs and three outputs, including summed sub out, minimising installation cost and complexity.

Like all NEXO processors, the PS15 TDController-R2 provides precision dynamic, voice coil temperature and diaphragm displacement protection through the use of selective Voltage Controlled Equalisers (VCEQs), reducing levels only at frequencies when and where necessary.

Architectural and Engineering Specifications

The 1RU PS15 TDController-R2 shall be configurable from a combination of two inputs and three outputs with each output providing crossover, parametric EQ, and mid-filter limiters for NEXO PS15 R2 products. The unit shall have electronically balanced analogue inputs and outputs. Each input must provide LF or HF shelving filter to compensate ground or stacking effects, +/-6dB LVEL TRIM controls for each output must be independent and directly accessible through front-panel switches. All crossover, protection parameters, and EQ are factory optimized and can't be user accessed. The controller must model the loudspeakers in real time and this modeling shall include loudspeaker temperature and displacement. Protection shall be selective, acoustically transparent and not allow PS15 R2 loudspeakers to exceed speaker-dependent thresholds. The controller shall have three inputs providing feedback from amplifier output to allow real time protections on real voltage. Active, two-way operation of PS15 R2 loudspeakers, with the LS400 Subwoofer, shall be controlled by the PS15 TDController R2. The Controller shall change between passive and active switching through jumper connections made inside the unit. Maximum input shall be 22dBu with CMRR 90dB@/tR4z and THD+N 0.05%@/tkHz at +18dBm output. A 3-position, rear panel gain control switch shall be adjustable between -6/0/-6dB. The Output Section shall display +28/+22/+16dBm into 600W load with Rear Panel switch on +6/0/-6dB (respectively). LEDs shall indicate status for: Power ON (green), Amp Sense & Peak LED's (green/Red), Temperature & Displacement (yellow) and LS500 (VLF) displacement protection (also yellow). The chassis shall be constructed of stel with a black paint finish. Input power shall be 110-220VAC, 50-60Hz with a rear panel earth-lift. The 1RU device shall weigh 3.3kg (7.3lbs), with exterior dimensions of 483mm (19in) W, 44mm (1.75in) H and 210mm (8.5in) D.

System configurations



PS15-R2/RS15 with NXAMP 4x4

PS15-R2/RS15 with PS15 TDController-R2



| PS15-R2 Loudspeaker Specifications | | RS15-SUB Sub-E | Bass Specifications | PS15 TDContro | Iler-R2 Specifications |
|---|--|--|---|---|--|
| Product Features | | Product Features | | Product Features | |
| Components | LF 1 x 15" (38 cm) long excursion Neodymium 8Ω driver HF 1 x 2" throat, 3" Titanium diaphragm, driver + Low Distortion, Constant | Components Height x Width x Depth | 2 x 15" (38cm) long excursion Neodymium 8Ω drivers 454mm x 564mm x 1074 mm (17.9"x 22.2"x 42.3") | Audio Inputs Sense Inputs | Two L&R Audio inputs. Electronically balanced, 50KOhm. Two XLR-3F connectors. Three Amplifier Sense Inputs, 180 kOhm. 6 Pole Removable Strip Terminal. |
| Height x Width x Depth Weight | Directivity Asymmetrical Dispersion Horn. 675mm x 434mm x 368 mm (26.57" x 17.08" x 14.48") 28 kg (62 lbs.) | Weight Speakon Connectors Construction | 52 kg (116 lbs) 2 x 4 pole (In & Loop Thru) Baltic Birch Ply & structured black coating Dark Grey Carpet also available | Audio Outputs | Passive Mode, PS15 L&R, LS1200). Active Mode, PS15 LF and HF, LS1200. Three audio outputs. Electronically balanced, 50 Ohm. Three XLR-3M |
| Speakon Connectors Construction | 2 x 4 pole (Passive In & Loop Thru) + 1 x 4 Pole (Active In) Baltic Birch Ply finished with structured | RS15 with NX242, NXAMP or PS15 TDController-R2 System Specifications (Omni) | | | connectors. Passive Mode, two PS15-R2 L&R, one |
| Fittings Front finish Flying Points Stand fittings | black coating Handles 2 Metal recessed pockets Moulded Dark Grey Metal Grill Two plate connecting with external accessories Built in Steel Stand Fitting, (35mm 1 3/8") | Frequency Response @ -3db [a] Usable Range @ -6db [a] Sensitivity 1W @ 1m [b] Nominal Peak SPL @ 1m [b] Crossover Frequencies Nominal Impedance Recommended Amplifiers | 35 Hz - 100 Hz 35 Hz - 250 Hz 105 dB SPL Nominal 136 to 139 dB Peak 80 Hz - 200 Hz (Controller dependant) 2 x 8Ω 2 x 700W to 2 x 1200W / 8Ω | Controls | Mono (L+R) RS15. Active Mode, one PS15-R2 LF, one PS15HF, one Mono (L+R) RS15 Front panel: Overlap/Crossover switch, Two Bass EQ trimmers (+/- 3 dB), Three Peak Limiter Adjust trimmers. Three Gain trimmers (+/- 6dB). Back panel: Gain switch (back panel), 3 positions for Amps with Gain: -6 /0 / + 6 dB. Internal: |
| System Specifications PS1 | 5-R2 with PS15 TDController-R2 | RS15 with NX242-ES4 or N | | | Active/Passive Mode switch. Three |
| Frequency Response [a] Usable Range @-6dB [a] Sensitivity 1W @ 1m [b] | 50 Hz - 18 kHz ±3 dB 47 Hz - 18 kHz 102 dB SPL Nominal. | System Specifications (Direction System Specifications (Direction System) Systems (Direction Systems (Direction System) Systems (Direction System) Systems (Direction Systems (Direction System) Systems (Direction System | | Indicators | Protection trimmers. Speaker Protect LEDs. Amp Sense & Peak LEDs. Active Mode LED. Power ON I FD. |
| HF Dispersion [c] Directivity Q & DI [c] | 99 dB SPL Wideband 133 to 136 dB Peak 50° to 100° Hor. x 55° Vert. Rotatable Horn - 4 positions Q : 16 Nominal DI : 12 dB Nominal (f > 1.5 kHz) | @ -3db [a] Usable Range @ -6db [a] Sensitivity 1W @ 1m [b] Nominal Peak SPL @ 1m [b] Crossover Frequencies Nominal Impedance Recommended Amplifiers | 35 Hz - 150 Hz 103 dB SPL Nominal 133 to 136 dB Peak 80 Hz - 125 Hz (Controller dependant) 2 x 8Ω 2 x 700W to 2 x 1200W / 8Ω | Dimensions Weight Power Supply Dimensions & Weight | LED. 1U 19" Rack. 210mm (8.5") Depth 3.3 kg (7.3 lbs) net 110/220 Volts (internal wiring), 50/60Hz. Earth-Lift (back panel) 1U 19" Rack. 190mm (7.5") Depth. 2.9 kg (6.6 lbs) net |
| Crossover Frequencies | 1.1 kHz Passive or Active (internally switchable) | Recommended Ampliners | 2 / /000 10 2 / 12000 / 022 | Specifications | |
| Nominal Impedance Recommended Amplifiers | $\begin{array}{l} \mbox{Passive : } 8\Omega \mbox{ or Active : } LF : 8\Omega \mbox{ & } HF : 16\Omega \mbox{ Important: Active Mode only} \\ \mbox{available on NXAMP} \\ \mbox{Passive: 1000 to 2000 W / 8\Omega} \\ \mbox{Active: } (LF) \mbox{1000 to 2000 W / 8\Omega} - \end{array}$ | | | Input Level Output Level Noise THD+N | +28dBm max into 600ohm +22dBm -88 dBm (22 Hz - 22 kHz, UnWeighted) < 0.03% Typ. 0.05 Max for +18dBm Output 110/220 Volts (External Rear Panel |
| | (HF) 250 to 500 W / 16Ω Important: Active Mode only available on NXAMP | | | Power Supply | Switch), 50/60Hz. Earth-Lift (back panel) |

| System Operation | |
|--------------------------|--|
| Electronic Controller | The PS15TD Controller-R2 is precisely matched to the PS15-R2 & RS15 cabinets and includes protections. Using PS15-R2 & RS15 without a properly connected PS15 TDController-R2 will result in poor sound quality and can damage the components. |
| Dispersion configuration | After dismounting the front grille from its fixings, the HF Horn can be rotated in 4 positions for dispersion configuration. |
| Sub-bass | The PS15-R2 can be used without optional RS15 Sub-bass. Active two-way operation with RS15 is included in the PS15 TDController-R2. One RS15 matches 2 x PS15-R2, additional RS15 may be |
| Speaker Cables | used for enhanced LF capability. PS15R2 are wired 2-/2+ on Input Speakons in Passive Mode. PS1R25 are wired LF 1-/1+ & HF 2-/2° on Input Speakons in Active Mode. Please refer to RS15 User Manual for RS15 for RS15 connection. |
| | |

As part of a policy of continual improvement, NEXO reserves the right to change specifications without notice. [a] Response curves & data : Anechoic Far Field for the PS15-R2 + PS15TDController-R2. Half-Space Anechoic radiation for the RS15R2 + PS15TDController-R2. [b] Sensitivity & Peak SPL data : these will depend on spectral distribution and crest factor of program material. Measured with band limited Pink Noise. Nominal refers to Voice Decade (300 Hz - 3 kHz), Wideband to the specified ±3 dB range. Data are for speaker + processor + recommended amplifier combinations. Peak SPL is at clipping of recommended amplifier. Measurements made with PS15-R2s in passive operation mode.

[c] Directivity curves & data : obtained by computer treatment on off axis response curves.

E&OE September 2009.

Mounting accessories



The PS R2 Series is supported by a comprehensive range of TUV certified mounting accessories designed to make it quick and easy to set up PS R2 Series systems in both mobile and fixed installations.

Sound contractors know that time is money, so PS R2 Series touring hardware draws on 30 years of NEXO experience to ensure maximum security and flexibility with minimum rigging time.

All PS series speakers ship with 35mm/1 3/8" pole mounts on the bottom of the cabinets for positioning on a general purpose speaker stand or mast

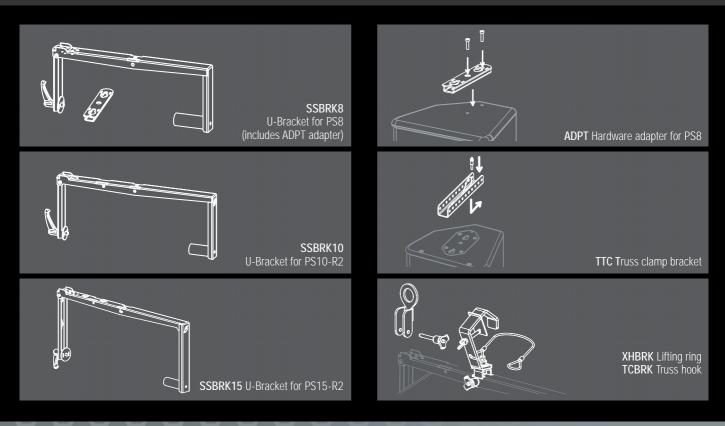
inserted in top-fitted stand adapters on the sub-bass cabinets, while the PS10-R2 and PS15-R2 both feature steel anchor plates on the top for direct mounting onto a range of hanging and flying accessories (an adaptor plate is available for the PS8).



PS R2 Series Loudspeakers are also available in white.

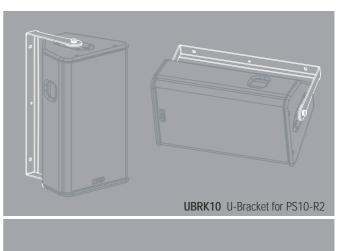
For outdoor installations, IP boxes are available giving full compliance with IP54 rating for protection from the harmful ingress of water.

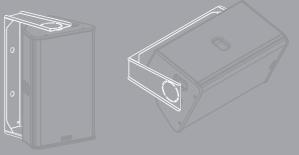
Touring



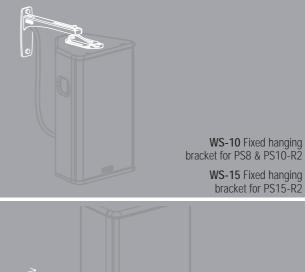


Installation





UBRK12 U-Bracket for PS15-R2

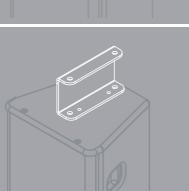


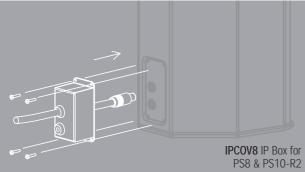


ADPT510 Hardware adapter for PS8

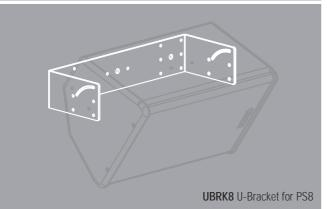


ABRK Horizontal mounting plate for PS10-R2 & PS15-R2





IPCOV15 IP Box for PS15-R2



NXAMPS - 4x1 and 4x4 Powered TDControllers

NEXO NXAMP 4x1 and 4x4 Powered TD Controllers integrate loudspeaker and amplifier control into a single device to provide PS R2 series users with a flexible, high-output amplification solution, with instant access to NXStream, Monitor and Standard presets (PS10-R2/PS-15R2). Alongside all the control parameters necessary to optimise loudspeaker performance, the NXAMPs also enable the user to manage the voltage/current/sense lines from the output, protecting both the amplifier and its power supply in real time.

Two 4-channel models with output capacities of 4x1300W under 2Ω (4x1) and 4x4000W under 2Ω (4x4) establish the NXAMP 4x1 as one of the most versatile amplifiers in the business, and the NXAMP 4x4 as one of the most powerful amplifiers ever produced.

Capable of powering multiple PS R2 Series loudspeakers, the versatility of the NXAMPs can be enhanced yet further with optional EtherSound 100 hardware.

DIGITAL TD CONTROLLER NXAMP

Key Features

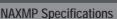
- and loudspeaker control
- Choice of 4x1300W and 4x4000W models
- Capable of powering multiple PS Series
- Lighter and requires less rack space than conventional amplifier/processing systems
- Eliminates unnecessary A/D conversion
- Utilizes Yamaha EEEngine technology to deliver maximum efficiency in driver performance and power, with uncompromised sonic performance
- · Optional EtherSound networking

NX242 TDController



NEXO's NX242 TDController is an advanced, proprietary digital processor that maintains sensed-amplifier control and system





Ether

Sound

100

| specifications |
|----------------|
| |

| Average Specifications for NXAMP4x1 Jumber of amplifiers channels 4x channels, 2 by 2 bridgeable Aax. output voltage (no load) 4 x 105Volts Aax. output power (8Ω) 4 x 600W |
|--|
| Aax. output voltage (no load) 4 x 105Volts Aax. output power (8Ω) 4 x 600W |
| Λax. output power (4Ω) 4 x 900W Λax. output power (2Ω) 4 x 1300W Yower consumption (Standby) 10W Yower consumption (die) 100W Yower consumption (1/8 Power) 1100W |
| Power Specifications for NXAMP4x4 |
| |
| Common NXAMP Specifications from Analogue In to Power Out |
| nalogue Inputs channels 4x channels, analogue inputs on XLR 3 with a second XLR 3 for linking requency response ±0.5dB from 10Hz to 20KHz nput Impedance 20KQ Aax Input Level +28dBu HD + Noise Typical 0.1% flat setup atency rime 500us on a flat setup Yower Supply Dedicated version for 100 ~ 120Volts or |
| Common NXAMP Features |
| udio Inputs 4x balanced analogue inputs on XLR3 with a second XLR3 for linking, using 24bit converters. 4x digital inputs via the optional network card slot at the back. |
| Yower Outputs 4x Speakon outputs using internal power relay for automatic output assignment regarding setup. |
| RS232 port Allow firmware upgrade for software improvement and new cabinet setups. |
| PIO port 5x Global Purpose Inputs and 8x Global Purpose Outputs for simple remote control and monitoring. |
| rocessing Two DSPs, 24bit data with 48bit accumulator. 700MIPS. |





| Front Panel | On/Off Mains switch, Select Wheel, Menu A and Menu B buttons, 40 characters by 2 lines display. Amp protect, Stand-by and power LED's. Then for each channel: volume indicator (15x LEDs), Individual Mute buttons and red LED, output current signal green led, Speaker Protection yellow LED, Amp. Peak red LED. |
|-----------------------------------|---|
| Rear Panel | 1 (NXAMP4x1) or 2 (NXAMP4x4) mains socket; RS232 serial communications connector; GPIO port, Expansion slot for networking audio extension card, 4 XLR |
| Dimensions & Weight | inputs with link and 4 Speakon 4 outputs. NXAMP4x1: 3U 19° Rack - 457 mm (18°) Depth - 16.5kg (33lbs) net NXAMP4x4: 4U 19° Rack - 457 mm (18°) Depth - 24.5kg (49lbs) net |
| NXAMP User Controls | |
| System Selection System Set-up | Allows control across all NEXO ranges. Within the selected range, if possible, allows cabinets to be set for passive or active mode, wideband or crossover |
| Protection | mode, choose among available crossover point, cardioid or supercardioid mode. Multiple Peak Limiters fitted for both selected cabinet and amplifier. Multiple Acceleration, Displacement and Temperature protections on every |
| Delay | channel. Inter-channel regulation. Up to 150m (330 ft.) of delay in 10cm (.4in) steps |
| Input Patching | Allows any of the 4x analogue (or digital) inputs combination to be routed on each |
| Output Gain | output. Global and inter-channel gain ±6dB in 0.5dB steps. |
| Volume control | Each channel with 16x steps from – inf dB to 0dB. |
| Save/Recall | Set-up Stores up to 40x user set-ups; On- the-fly recall, without mute or |
| Аттау ЕQ | glitches for instant comparison. LF or HF shelving filters to compensate ground or stacking effects, ±6dB, froguesca forces transf |
| Security Mode | frequency factory tuned. Password protected for Read-Only or Remote-Only Mode. |
| Remote control | Full remote control via the Ethersound protocol and ESmonitor software. |
| Certification Green status | UL, SEMKO (CE), CCC, KOREA, TSS, PSE Compliant with ROHS and WEEE directive |
| | |

As part of a policy of continual improvement, NEXO reserves the right to



NEXO S. A.

Parc D'Activité du Pré de la Dame Jeanne B.P.5 60128 PLAILLY France Tel: +33 (0)3 44 99 00 70 Fax: +33 (0)3 44 99 00 30 E-mail: info@nexo.fr

NEXO LatAM

C.C. No 33. Suc 49 Caballito (1449) Buenos Aires Argentina Tel: +54 114 432 1911 Fax: +54 114 431 1007 E-mail: info@nexo.fr

NEXO Asia

GPO Box 806 Hong Kong SAR China Tel: +852 9096 3472 Fax: +852 2104 3214 E-mail: info@nexo.fr



www.nexo.fr