

RODUCT



THE LIGHT-EXPERIENCE ...

Show lee

Star Force

43089 NEW

The Showtec Star Force is a new generation moonflower with a high power LED light source. Just one 10W 4-in-1 RGBW LED chip will take care of a powerful burst of beams that will take you into a colorful tunnel of light. The Showtec Star Force is just like many other Showtec light effects equipped with IMC. IMC stands for Intelligent Music Control, this is a special sound-to-light module that reacts to your music like a real light-lockey. If you are playing easy-listening music different nice slow programs will be selected. If you are playing party music the IMC will select uplifting programs and different strobe patterns to entertain your audience. Auto, sound to light, Master/slave and DMX setups can easily be set by the menu with 4-digit display. The menu display can be mirrored and shut down after you make your settings. This new generation moonflower has all the options that you need.



Technical Information

Power Input: Power Consumption: Light Source: **DMX Channels:** Control Display:

100-230V 50/60 Hz 1 x 10W 4-in1 RGBW Chip Auto, Sound, Custom, Master/Slave, DMX **4 Digits LED**

Power Connector: Data Connector: Weight:

IEC In/Out In/Out (XLR 3 Pin) 247 x 195 x 170mm (excl. bracket) 2.8Kg Optional Accessories: IEC cables, 90465, 90466, 90446





Technical Information

Power Input: Power Consumption: 50W Light Source: Control:

100-230V 50/60 Hz 1 x 20W 4-in1 LED Auto, Custom, Master/Slave, DMX 8

Power Connector: Data Connector: Dimensions:

In/Out (XLR 3 Pin) Weight: 3,5Kg Optional accessories: IEC couple cables, 90465, 90466, 90446



Show lee

Blade Runner



The Showtec Blade Runner is a LED light-effect with 4 separate outputs that creates a wide range of beams and will cover a big size dance floor. It is equipped with IMC, Intelligent Music Control, this is a special sound-to-light module that reacts to your music like a real light-jockey. If you are playing easy-listening music different nice slow patterns will be selected. If you are playing party music the IMC will select the uplifting patterns to entertain your audience. It is a full option light effect that can be controlled by 2 different DMX modes, has custom settings and can be used as plug-and-play effect with the built-in programs or IMC module. Two big advantages of the Blade Runner are long LED lifetime and no moving parts inside, this makes the unit maintenance free.



Technical Information

Power Input: Power Consumption: 40W Light Source:

Control: **DMX Channels:**

100-230V 50/60 Hz 256 Ultra bright 5mm LEDs (R:64, G:64, B:64, W:32, A:32) Auto, Sound, Custom, Master/Slave, DMX 2 and 3 Channel mode

Power Connector: Data Connector: Dimensions: Weight:

4 Digits LED IEC In/Out In/Out (XLR 3 Pin) 500 x 340 x 170 mm (excl. bracket) 4.5Kg Optional Accessories: IEC cables, 90465, 90466, 90446



43087

Cyclone 4

(Show)te

9

The Cyclone 4 is a compact dynamic light effect with a big coverage on the dance floor. It has a 4-in-1 10W RGBW LEDlightsource and creates laser-sharp beams by 8 optimized lenses. The Cyclone 4 is equipped with IMC, Intelligent Music Control, this is a special sound-to-light module that reacts to your music like a real light-jockey. If you are playing easy-listening music different nice slow programs will be selected. If you are playing party-music the IMC will select uplifting programs and different strobe patterns to entertain your audience. The Cyclone also has built-in programs and If you like to control it yourself you can use the DMX mode. DMX control will give you full control over Operation mode, Colors, Strobe and Motor speed. It is very user-friendly due to the menu with 4 digit display. DMX & IEC in- and output with the Master/Slave mode will make this unit easy linkable.

- Intelligent Music Control
- 10W RGBW 4-in1 LED
- IEC In- and output
- Auto and sound programs selectable by DMX







Technical Information

Power Input: Power Consumption: 36W Light Source: Control: DMX Channels:

100-230V 50/60 Hz 1 x 10W 4-in1 RGBW Chip Auto, Sound, Custom, Master/Slave, DMX **4 Digits LED**

Power Connector: IEC In/Out Weight: Optional Accessories: IEC cables, 90465, 90466, 90446

270 x 248 x 200 mm (excl. bracket)



(Show)lec

Adrenaline



The Showtec Adreline is a light-effect based on a LED matrix board that has many different dynamic built in patterns. It will fill your room with colorful beams created by 256 x 5mm LEDS (RGBW). The extreme big lens will make sure that it can handle large dance floors. The Showtec Adrenaline is just like many other Showtec light effects equipped with IMC. IMC stands for Intelligent Music Control, this is a special sound-to-light module that reacts to your music like a real light-jockey. If you are playing easy-listening music different nice slow programs will be selected. If you are playing party music the IMC will select the uplifting programs and different strobe patterns to entertain your audience. Due to the menu with 4-digit display it is easy to make your desired setup: Sound active, Master Slave, Auto program or DMX mode. It has 3 DMX-channel mode to control the patterns and colors or a 256 DMX-channel mode to control each LED separately.



Show leg

Technical Information

Power Input: Power Consumption: 52W Light Source: Beam angle: **DMX Channels:**


100-230V 50/60 Hz 256 x 5mm t.EDs(64xR,64xG,64xB,64xW) Auto, Sound, Custom, Master/Slave, DMX 3 or 256

4 Digits LED Control Display Power Connector: IEC In/Out In/Out (XLR 3 Pin) Data Connector: 302 x 302 x 240mm Oimensions: Weight: Optional Accessories: IEC cables, 90465, 90466, 90446 43094

Inversion

The Showtec Inversion is a 4-in-1 scanner effect with LED matrix-based gobo's. It has 60 x 5mm LEDs and RGBA Colors. In 17 channel DMX mode you can control every scanner separately and select 10 patterns, patterns speed, pattern rotate, and strobe for each output. The 8 channel DMX mode gives you control over built-in scanner scenes patterns strobe rotate and speed. If you don't want to use DMX control, the Built-in programs, Master Slave and Sound active mode with IMC give you all the possibilities you need. IMC stands for Intelligent Music Control, this is a special sound-to-light module that reacts to your music like a real light jockey. The Showtec Inversion proves that a professional and complete lightshow can be very compact.





- RGBA Colors
- Full control of 4 separate scanners

(Show)lec

รกดง เอง เกิง อกีรเบิก



Technical Information

 Power Input:
 100-7

 Power Consumption:
 40W

 Light Source:
 60 x

 Control:
 Auto,

 OMX Channels:
 8 or

 Control Display:
 4 Dig

100-230V 50/60 Hz 40W 60 x 5mm LEDs(16xB, 20xG, 20xB, 4xA) Auto, Sound, Master/Slave, DMX 8 or 17 4 Digits LED Power Connector Data Connector: Dimensions: Weight: IEC In/Out (XLR 3 Pin) 620 x 270 x 100mm 7,5Kg



Show leg

Swing 4



If you can't choose between a moonflower effect or a derby effect this, is what you need. The Swing 4 is a creative combination of a moonflower with 4 derby effects. Both light-effects have their own led light sources. 2 x 3W 3-in-1 RGB led for the derby effect and a LED matrix board of 108 pcs RGB LEDs for the moonflower effect. All functionality you need is on board like DMX, Sound control, Master/Slave functionality and Auto programs.

- 2-in-1 Light effect
- 2 x 3Watt 3-in-1 LEDs for Derby
- 108 LEDs UV and White LEDs for moonflower
- 6 DMX channels





Power Input: Power Consumption: 45W

DMX Channels:

100-230V 50/60 Hz 2 x 3W 3-in-1 RGB LEDs Derby 108 RGB LEDs for Moonflower Auto, Sound, Master/Slave, DMX Control setting: Power Connector: Data Connector.

in/Out (XLR 3 Pin) 250 x 250 x 260mm

Sminc4







Technical Information

Power Input:230VPower Consumption:19Wtight Source:1 x 1Beam angle:30 dControl:Auto

230V /50 Hz 19W 1 x 10W LED Chip 30 degrees Auto, static, Sound (both mirror dish & gobo)
 Power Connector:
 IEC In/Out

 Dimensions:
 250 x 103 x 110mm (excl. bracket)

 Weight:
 2.2Kg

 Optional Accessories:
 IEC cables, 90465, 90466, 90446





Technical Information

 Power Input:
 100-7

 Power Consumption:
 20W

 Light Source:
 1 x 11

 Beam angle:
 +/- 3

 Control:
 Auto,

 DMX Channels:
 3

 Control Display:
 4 Dig

100-230V 50/60 Hz 20W 1 x 15W LED +- 35 Degrees Auto, Sound, Custom, Master/Slave, DMX 3 4 Digits LED
 Power Connector:
 IEC In/Out

 Data Connector:
 In/Out (XLB 3 Pin)

 Dimensions:
 274 x 225 x 120mm (excl bracket)

 Weight:
 3.5Kg

 Optional accessories: IEC couple cables, 90465, 90466, 90446





Show lee

40185 Phantom 25 LED Spot Showed





Compact with powerful output

• 9 Gobo's & 9 Colors

DM

- 13.300 Lux @ 1 M
- Built in programs selectable by DMX

STROBE

EFFECT

The Phantom 25 LED Spot is a compact and powerful LED moving head spot. It is equipped with a white 25W LED light source and has 9 colors and 9 gobos with shake effect. The eight automatic and eight sound-to-light programs with master / slave function will ensure a quick and easy setup. It has a 6 and a 11 channel DMX personality. The weight is only 4,3 Kg and

it has a single clamp bracket which makes it easy to handle and position in truss systems. The phantom 25LED spot is introduced together with the 25LED Wash and 50LEDSpot. All units are from one range with different functionalities . This makes it easy to combine them.

Technical Information

Output Lux @ 1m: Beam Angle: Light Source:

Electrical Input Voltage: • Power consumption: • Control On-Board: Control Protocol: Control Personality:

Optical system Dimmer: Strobe: Focus: 13.300 13° 1 x 25W White LED

100-240 VAC 59W max. at full output

Display for auto and Sound control DMX512 Advanced 11ch /Basic 6ch

0-100% 0-20Hz Manual focus Movement Pan: Tilt: Pan/Tilt resolution: Special:

Gobos & Colors Gobo: Gobo functions: Colors: Color functions:

Physical Color: Fixture Connection Dimensions: Weight:

Show tec

540° 270° 16 bit Pan / Tilt movement blackout User-selectable Pan & Tilt ranges, 540°/360°/180° Reverse Pan / Tilt movement

9 metal gobo's Gobo-flow effect,Gobo shake 9 dichroic-filters + White Split colors, Rainbow-flow effect

Black XLR Data in/out, IEC Power in 205 x 210 x 310mm (W x D x H) 4,3 kg

Showles Phantom 25 LED Wash

The Phantom 25 LED Wash is a compact and powerful LED moving wash head spot. It is equipped with a 50W 4-in-1 LED light source that brings 4200Lux @ 1m. Besides the RGBW color settings it also has an adjustable color temperature setting. The eight automatic and eight sound to light programs with master / slave function will ensure a quick and easy setup. It has a 6 and 15 channel DMX personality. With his 3,6 Kg and one clamp bracket this wash light is very ergonomic which makes it easy to handle and position in truss systems. The 25LED wash has all the functionality you desire from a moving wash light. The phantom 25LED wash is introduced together with the 25LED spot and 50LED spot. All units are from one range but with different functions. This makes it easy to combine the Phantom LED series.

40186

191101



- Compact wash with powerful output
- 4-in-1 50W LED light source
- Adjustable Color Temperature
- Built in programs selectable by DMX



Technical Information

Output Lux @ 1m: Beam Angle: Light Source:

-

Electrical Input Voltage: Power consumption: Control On-Board: Control Protocol: Control Personality:

Optical system
 Dimmer
 Stobe:

4200 25° 1 x 50W 4-in-1 LED

input Voltage: 100-240 VAC Power consumption: 67W max. at full output

> Display for auto and Sound control DMX512 Advanced 15ch /Basic 6ch

0-100% 0-20Hz Movement Pan: Tilt: Pan/Tilt resolution: Special:

Colors Colormix: Options:

Show tec

Physical Color: Fixture Connection Dimensions: Weight: 270° 16 bit Pan / Tilt movement blackout User-selectable Pan & Tilt ranges, 540°/360°/180° Reverse Pan / Tilt movement

RGBW Color Macros, Adjustable color tempera ture

Black XLR Data in/out, IEC Power in 205 x 21D x 255mm (W x D x H) 3,6 kg



- 13.300 Lux @ 1 M
- 8 Rotating Gobo's & 9 Colors
- 3-fact prism
- Built in programs selectable by DMX



40187 Phantom 50 LED Spot Showles

The Phantom 50LED Spot is the bigger brother of the 25LED Spot and has a 50W white LED light source. Besides the stronger output the 50LED spot also has some extra functionalities like rotating gobo's and a 3-facet prism. The 50LED spot has 8 gobos with shake effect and the 9 dichros are the same as the 25LED Spot . This makes them easy to combine. The 50LED Spot can also be used as a master for the 25LED spot in a master / slave setup. It has 2 personalities, an advanced 13-channel and a basic 6-channel setting. The weight is 5,6 Kg and it has

only one clamp bracket which makes it easy to handle and position in truss systems. This little moving head will surprise you with its complete functionality and strong light output.

Technical Information

Output Lux @ 1m: Beam Angle: Light Sour<u>ce:</u>

Electrical Input Voltage: Power consumption: Control On-Board: Control Protocol: Control Personality:

Optical system Dimmer: Strobe: Focus: Prism: 18.5(10 17° 1 x 50W White LED

X JOW WHILE LLD

Input Voltage: 1D(1-240 VAC Power consumption: 84W max, at full output

> Display for auto and Sound control DMX512 Advanced 13ch /Basic 8ch

0-100% 0-20Hz Manual focus 3-facet prism Movement Pan: Tilt: Pan/Tilt resolution: Special:

Gobos & Colors Gobo: Gobo functions: Rotation: Colors: Color functions:

Physical Color: Fixture Connection: Dimensions: Weight

Show tec

540° 270° 16 bit Pan / Tilt movement blackout User-selectable Pan & Tilt ranges, 540°/360°/180° Reverse Pan / Tilt movement

2 glass + 5 metal gobo's Gobo-flow effect,Gobo shake Bi-directional 8 dichroic-filters + White Split colors, Rainbow-flow effect

Black

XLR Data in/out, IEC Power in 205 x 210 x 340 mm (W x D x H) 5,6 kg

Galactic B300 Value Line 51320



The B300 is the single blue color laser of the Galactic Value Line. It is equipped with a 300mW 450nm laser-diode. Just like the G40 it has 8 DMX channels and a total of 32 different patterns.



- Compact housing, 300mW blue output
- Same personality as Galactic G40 Value Line
- Master/Slave possibility with other value line units
- Auto and sound programs selectable by DMX

Technical Information

 Power Input:
 AC 100-1

 Power Consumption:
 17 Watt

 Laser color:
 Blue

 Laser Power:
 300mW

 Laser Modulation:
 TL

 Laser Class:
 38

 Scanner:
 Stepping

 Scan Angle:
 +/-30

 Control Modes:
 Auto, Sc

AC 100-240V, 50/60Hz 17 Watt Blue 300mW 450nm TTL 3B Stepping motor +/-30 Auto, Sound, Master/Slave, DMX

DMX Channels: Data Connector: Safety Features: Laser Safety: Dimensions: Weight: Accessories:

Control Display:

4 Digits LED

h/Out (XLR 3Pin) Key switch, Interlock, Safety eye EN/IEC 60825-1 Ed 2, 2007-03 160 x 145 x 80mm (excl. bracket) 1.3Kg Z Keys, Interlock test connector

Galactic G40 Value Line



The G40is the single green color laser of the Galactic Value Line. It is equipped with a 40mW 532nm laser-diode. Just like the B300 it has 8 DMX channels and a total of 32 different patterns.



- Compact housing 40mW Green output
- Same personality as the Galactic B300 Value Line
- · Master / Slave possibility with other value line units
- Auto and sound programs selectable by DMX

Technical Information

 Power Input:
 AC 100-Power Consumption:
 15 Watt

 Laser Color:
 Green

 Laser Power:
 40mW 5

 Laser Modulation:
 TTL

 Laser Class:
 3B

 Scanner:
 Steppin

 Scan Angle:
 +/-30


 Control Modes:
 Auto, So

AC 100-240V, 50/60Hz 15 Watt Green 40mW 532nm TTL 3B Stepping motor +/-30 Auto, Sound, Master/Slave, DMX Control Display: DMX Channels: Data Connector: Safety Features: Laser Safety: Dimensions: Weight: Accessories:

Show tec

Digits LED

in/Out (XLR 3Pin) Key switch, Interlock, Safety eye EN/IEC 60825-1 Ed 2, 2007-03 160 x 145 x 80mm (excl. bracket) 1.3Kg 2 Keys, Interlock test connector





Laser Modulation: Scanner: Scan Angle:

RGY140

Power Input: Power Consumption: taser Color: Laser Power: 405nm Violet) Laser Modulation: Laser Class: Scan Angle:

GVC-190

Power Consumption: Laser Color: White Laser Power:

Laser Modulation: Laser Class: Scan Speed: Scan Angle:

AC 100-240V, 50/60Hz 15 Watt Green, Violet, Cyan 190mW (40mW 532nm Green, 150mW

 $+/-30^{\circ}$

4

AC 100-240V, 50/60Hz 20 Watt Red, Yellow, Green, Blue, Purple, Cyan,

600mW (120mW 650nm Red, 180mW 532nm Green, 300mW 450nm Blue)

Weight: Accessories:

Control Modes: DMX Channels: Data Connector: Safety Features: Laser Safety: Dimensions: Weight: Accessories:

Control Modes: Control Display: DMX Channels: Data Connector: Safety Features: Laser Safety: **Dimensions:** Weight: Accessories:

(Show)tec

Key switch, Interiock, Safety eye EN/IEC 60825-1 Ed 2, 2007-03 145 x 160 x 80mm (excl. bracket) 2 Keys, Interlock test connector

Auto, Sound, Master/Slave, DMX **4 Digits LED**

Key switch, Interlock, Safety eye EN/IEC 60825-1 Ed 2, 2007-03 145 x 160 x 80mm (excl. bracket) 1.3Kg 2 Keys, Interlock test connector

Auto, Sound, Master/Slave, DMX

In/Out (XLR 3Pin) Key switch, Interlock, Safety eye EN/IEC 60825-1 Ed 2, 2007-03 250 x 204 x 99mm (excl. bracket) 2.8Kg 2 Keys, Interlock test connector


The Galactic Value Line is a 5 model family of compact lasers with the same functionalities but different colors. They all have the same control modes and programs. This makes it easy to create a versatile laser-show with different units. The Galactic Value line has one auto and one sound to light program integrated and they can be selected manually or by DMX. In DMX mode you also have total control of all Patterns, X-Y movements, zooming, speed and rotation. All Galactic value line models are equipped with optimized optics for the best laser performance.


The Galactic value line makes it possible to create a cost effective professional laser-show with one or multiple units.

Compatible Galactic Value line series:

- 51320 B300, Blue 300mW
- 51321 G40, Green 40mW
- 51322 RVP 250, Red Violet Purple 250mW
- 51323 RGY-140, Red Green Yellow 140mW
- © 51324 GVC-190, Green Violet Cyan 190mW









Show IG GALACTIC AGB 600

Galactic RGB600 Value Line 51325

The Galactic RGB 600 is the top model of the Galactic Value Line series. It has a full color output of 600mw created by 3 separate laser-diodes, Red, Green and Blue. With these three laser-diodes you can create Red, Green, Yellow, Blue, Purple, Cyan and White colors by TTL modulation. The RGB-600 has 80 patterns and different auto or sound to light programs which are selectable by DMX. Besides the higher power and more possibilities than the other models of the Galactic Value Line, the RGB-600 is also

Red, Green, Yellow, Blue, Purple, Cyan and White colors
 O Patternet

Lasercolors

- 80 Patterns
- 600mW, 15K Scanning
- Different auto and sound shows integrated

equipped with a 15K Scanner pair. This makes it possible to have faster and bigger projections with less flickering. If you want to have total control of all 80 patterns, X-Y movements, scrolling, zooming, speed and rotation you can use the 17 Channel DMX mode.

Technical Information

 Power Input:
 AC 100-240V, 50/60Hz

 Power Consumption:
 20 Watt

 Laser Color:
 Red, Yellow, Green, Blue, Purple, Cyan, Winte

 Laser Power:
 600mW (120mW 650nm Red, 180mW 532nm Green, 300mW 450nm Blue)

 Laser Modulation:
 TTL

 Laser Class:
 4

 Scan Speed:
 15K

 Scan Apple:
 +/-40°

-

Control Modes: Control Display: DMX Channels: Data Connector: Safety Features: Laser Safety: Dimensions: Weight: Accessories: Auto, Sound, Master/Slave, OMX 4 Digits LED 17 In/Out (XLR 3Pin) Key switch, Interlock, Safety eye EN/IEC 60825-1 Ed 2, 2007-03 250 x 204 x 99mm (excl. bracket) -2

.

2.8Kg 2 Keys, Interlock test connector



Compact Power Lightset MKII 30271

- 4 high power LED spots with 7x 3-in-1 RGB LEDs
- T-Bar with built-in controller
- Footswitch included (30267)
- Stand included
- Carrying bag included

The perfect solution for all musicians, mobile DJ's and small rental companies. The Compact Power Lightset brings you a complete lightset including all accessories in only one package. It comes complete with 4 high power and compact LED spots. Each spot contains 7 3-In-1 RGB LEDs in order to create a high light-output. The spots are mounted on the T-Bar which has a built-in controller and power-pack. The T-Bar can be controlled either by the included footswitch or by DMX. Delivery is including carrying bag, stand and footswitch. So ready to use.



Technical Information

LEDs: Power supply: Power cons.: Beam angle: Control: per spot: 7x 3-in-1 RGB LEOs 3W AC 100-240V/50-60Hz multivoltage 90 W 40 degrees By Footswitch (Auto run, Sound, Freeze, Black Out) DMX-512 OMX, Auto running, Master/Stave, Sound DMX:

Stand height: Weight: 7 modes: (2, 3, 4, 7, 8, 14, 15 Channel Mode) 2,5 meter 16 kn

Show tec



(Show)leg LED Par 56 Eco Set

The popular LED par 56 is now combined with a road proof flightcase. These 4 LED pars can work stand alone or together in a master/slave setup, to get full control you can connect them by DMX with the Showtec LED operator 4 controller, (50716, not included) For an easy plug-and-play set up you can use the built in auto program or the sound active mode. Each LED par has 153 LED's (51 x red, 51 x green and 51 x blue) with a extremely long lifetime and very low power consumption.

This combo set of 4 pieces LED Par 56 with flightcase will save you money and keep your LED pars save.

This set includes:

1 x D7594, Flightcase for 4 pcs LED Par56 4 x 42417, LED Par 56 Short ECO Black



- Cost effective combination set
- Optimal protection for your LED pars

30271

GB

- Low power consumption, long lifetime
- · Stand alone. Master slave, Sound to light and DMX mode

Technical Information

Power consumption: Power connector: Addressing:

230V/50 Hz Shuko plug, 50 cm cable 153, 51 x red, 51 x green, 51 x blue DMX-512, Auto, Music, Master Slave **6** Channels

Inner dimension:

220 x 220 x 260 mm (LxWxH)

450 x 450 x 320 mm (LxWxH) 205 x 200 x 250 mm (LxWxH each)

(Show) te







hn

YOUR CHOICE FOR AFFORDABLE

Show lee

X-Ray Wave

- Combines glow & beam effects in one unit
- Floor-to-ceiling, wall-to-wall coverage due to 32 lenses
- Auto run selectable by DMX
- 5 Operation modes
- Light weight, low power consumption, long lifetime



430731

43071

· Combines glow & beam effects in one unit

X-Ray Derby

- Auto run selectable by DMX
- 5 Operation modes

Show tec

 Light weight, low power consumption, long lifetime



X-Ray Duo Moon Show tee

430721

- · Combines glow & beam effects in one unit
- Separate output and RGBW matrix LED control
- · No moving parts, long lifetime
- High power output by 98 LEDs
- · Light weight, low power consumption, long lifetime







Ask your dealer to get more information about these products!



LIGHT

ESSIONAL LED LIGHTEFFECTS

430701

430691

Show teo X-Ray Double Derby

- · Combines glow & beam effects in one unit
- Individual strobe & RGB control
- 5 Operation modes
- Auto run selectable by DMX
- Light weight, low power consumption, long lifetime




Showles X-Ray Dreamer



- 7 Bright colors created by 90 LEDS
- Individual RGB control within each cluster
- Sound active selectable by DMX
- . Light weight, no moving parts & long lifetime LEDs







THE LIGHT EXPERIENCE

WWW.LEDFX.NL